Install 5 shelves at

desired locations.

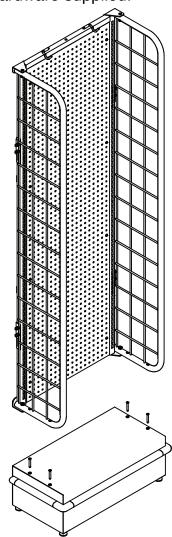
Step 3

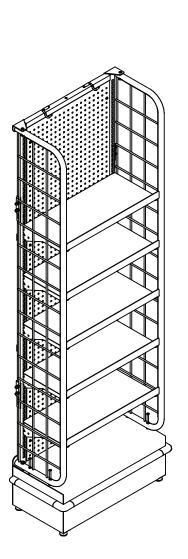
Step 1

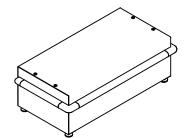
- Locate all components.
- Place base on floor.

<u>Step 2</u>

- Open wings of back panel.
- Align back panel to base and secure back panel with hardware supplied.







20190410

